

EMBARGOED FOR RELEASE 12:01AM MONDAY 18 NOVEMBER 2019

Repair jobs at the banks

In the wake of Australia's recent Royal Commission, financial institutions are under enormous pressure from regulators, legislators, government, media and their customers.

The result is an unprecedented focus on risk, remediation and compliance projects across the banking, financial services and insurance sectors.

Experienced professionals who can deliver these massive programs are relatively scarce, and so demand (and salaries) are likely to remain high.

Roles in the wealth management and retail and corporate banking sub-sectors, will see sizeable wage growth as the industry continues to search and realise cost savings, amid continued regulatory pressure.

In South Australia, Assistant Relationship Managers are set for a substantial wage increase of 19%. The significant increase has come about thanks to the investment and improvements banks and financial services companies are making when it comes to customers.

Customer retention strategies are linked to the widespread digital transformation strategies that are occurring throughout many industries in the state, which is resulting in increased demand for data driven technology experts. As a result, talent acquisition and top employee retention is also being sought after by both public and private sectors, which in turn has resulted in a number of increase wage movements for HR professionals

Top wage growth across Banking and Finance sectors

Ranking	Industry	Role	State	12 month % growth	Employment term
1 st	Banking and Financial Services	Managing Director – Project Finance	NSW	24%	Permanent
Eq 2 nd	Banking and Financial Services	Assistant Relationship Manager	SA	19%	Permanent
Eq 2 nd	Banking and Financial Services	Paraplanner	SA	19%	Permanent
3 rd	Banking and Financial Services	Paraplanner	VIC	12%	Permanent

KEY FINDINGS

TOP SKILLS IN DEMAND







Technical accounting

33%

Of accounting & finance professionals stay in a role for 3-5 years

TOP JOBS IN DEMAND



Financial Accountant



Finance Analyst



Regulatory Accountant

ANNUAL SALARY INCREMENT EXPECTATIONS



1 - 3% increase



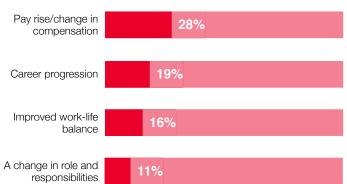
3 - 6% increase



No increase



TOP MOTIVATORS TO MOVE JOBS



NEW SOUTH WALES

COMMERCE & INDUSTRY

ROLE	PERMANENT			CONTRACT		
	SALARY PER ANN	UM AUD (\$)		RATE PER HOUR AUD (\$)		
	2020	MEDIAN	YOY % CHANGE	2020	MEDIAN	YOY % CHANGE
Chief Financial Officer	250k+			130+		
Finance Director	190k+			130+		
Financial Controller	150 - 190k	170k	0	80 - 100	90	0
Commercial/FP&A Manager	150 - 200k	175k	6	80 - 100	90	5
Finance Manager	120 - 170k	145k	0	65 - 76	71	0
Tax Manager	135k+			75+		
Senior Business/Financial/Commercial Analyst	110 - 140k	125k	0	60 - 82	71	0
Business/Financial/Commercial Analyst	90 - 130k	110k	0	49 - 72	61	0
Senior Management Accountant	110 - 140k	125k	5	54 - 72	63	3
Management Accountant	90 - 115k	103k	0	49 - 62	56	0
Senior Financial Accountant	110 - 140k	125k	1	60 - 80	70	3
Financial Accountant	90 - 115k	103k	0	49 - 60	55	0
Treasury Accountant	90 - 120k	105k	0	49 - 65	57	2
Systems Accountant	95 - 130k	113k	2	50 - 70	60	2
Tax Accountant	85 - 130k	108k	8	45 - 75	60	7
Transactional						
Credit Manager	90 - 130k	110k	0	50 - 70	60	0
Payroll Manager	100 - 150k	125k	8	55 - 85	70	9
Accounts Payable/Receivable Manager	85 - 120k	103k	4	45 - 70	58	6
Accounts Payable/Receivable Officer	60 - 75k	68k	2	32 - 43	38	3
Bookkeeper	70 - 85k	78k	0	36 - 49	43	0
Payroll Officer	65 - 85k	75k	9	36 - 49	43	4
Assistant Accountant	65 - 75k	70k	0	32 - 43	38	0
Credit Controller	65 - 75k	70k	0	35 - 41	38	0
Graduate/Entry Level Accountant	55 - 65k	60k	0	27 - 35	31	0

QUEENSLAND

COMMERCE & INDUSTRY

ROLE	PERMANENT	PERMANENT			CONTRACT		
	SALARY PER AN	INUM AUD (\$)		RATE PER HOL	IR AUD (\$)		
	2020	MEDIAN	YOY % CHANGE	2020	MEDIAN	YOY % CHANGE	
Executive							
Chief Financial Officer	180 - 330k	255k	0	100 - 180	140	12	
Financial Controller	150 - 250k	200k	0	80 - 120	100	8	
Commercial/Planning Manager	140 - 200k	170k	0	70 - 100	85	0	
Tax Manager	140 - 180k	160k	0	70 - 100	85	0	
Finance Manager	130 - 170k	150k	7	50 - 70	60	0	
Qualified							
Senior Financial Accountant	90 - 140k	115k	0	45 - 65	55	0	
Tax Accountant	85 - 130k	108k	0	40 - 65	53	0	
Senior Business/Financial Analyst	110 - 140k	125k	0	55 - 70	63	0	
Business/Financial Analyst	90 - 110k	100k	0	45 - 60	53	0	
Systems Accountant	90 - 130k	110k	10	40 - 70	55	0	
Senior Management Accountant	100 - 130k	115k	0	50 - 70	60	0	
Management Accountant	80 - 100k	90k	0	40 - 60	50	0	
Financial Accountant	80 - 100k	90k	0	40 - 55	48	0	
Part-qualified & Transactional							
Accounts Payable/Receivable Manager	85 - 115k	100k	8	40 - 55	48	12	
Credit Manager	85 - 130k	108k	0	40 - 65	53	0	
Accounts Payable/Receivable Officer	55 - 65k	60k	20	28 - 35	32	18	
Payroll Manager	90 - 125k	108k	8	45 - 65	55	10	
Payroll Officer	65 - 85k	75k	15	30 - 40	35	17	
Bookkeeper	55 - 75k	65k	8	25 - 40	33	0	
Assistant Accountant	55 - 75k	65k	18	35 - 45	40	14	
Credit Controller	55 - 70k	63k	14	30 - 35	33	18	
Accounts Assistant	50 - 60k	55k	16	25 - 30	28	10	







QUEENSLAND

PUBLIC SECTOR

ROLE	PERMANENT			CONTRACT		
	SALARY PER ANNUM AUD (\$)			RATE PER HOUR AUD (\$)		
	2020	MEDIAN	YOY % CHANGE	2020	MEDIAN	YOY % CHANGE
Executive						
Chief Financial Officer	190 - 300k	245k	0	90 - 150	120	0
Director of Audit	160 - 300k	230k	0	80 - 150	115	0
Head of Corporate Services	200 - 250k	225k	0	90 - 125	108	0
Financial Controller	140 - 180k	160k	0	70 - 90	80	0
Qualified						
Senior Management Accountant	100 - 150k	125k	0	60 - 80	70	0
Senior Financial Accountant	100 - 150k	125k	0	60 - 80	70	0
Business Analyst	100 - 150k	125k	0	60 - 80	70	0
Financial/Management Accountant	75 - 120k	98k	0	50 - 70	60	0
Part & Non-qualified						
Payroll Officer	55 - 75k	65k	0	25 - 35	30	0
Accounts Receivable / Credit Officer	45 - 65k	55k	0	25 - 35	30	0
Accounts Payable Officer	45 - 65k	55k	0	25 - 35	30	0





QUEENSLAND

PUBLIC PRACTICE

ROLE	PERMANENT	PERMANENT				
	SALARY PER ANNU	SALARY PER ANNUM AUD (\$)				
	2020	MEDIAN	YOY % CHANGE			
Top-Tier	·					
Equity Partner	350k+					
Salaried Partner	230k+					
Executive Director	180 - 250k	215k	2			
Director	150 - 230k	190k	6			
Senior Manager/Associate Director (9+ yrs' exp)	125 - 160k	143k	2			
Manager (7 - 10 yrs' exp)	100 - 130k	115k	2			
Supervisor/Assistant Manager/Client Manager (5 - 7 yrs' exp)	85 - 95k	90k	0			
Senior - CA or CPA (3 - 6 yrs' exp)	75 - 90k	83k	3			
Intermediate (1 - 3 yrs' exp)	60 - 75k	68k	8			
Graduate	54 - 62k	58k	4			
Mid-Tier						
Equity Partner	350k+					
Salaried Partner	180 - 250k	215k	0			
Director	145 - 170k	158k	2			
Senior Manager/Associate Director (9+ yrs' exp)	125 - 150k	138k	2			
Manager (7 - 10 yrs' exp)	90 - 125k	108k	2			
Supervisor/Assistant Manager/Client Manager (5 - 7 yrs' exp)	80 - 95k	88k	6			
Senior - CA or CPA (3 - 6 yrs' exp)	73 - 90k	82k	2			
Senior - pre CA or CPA	70 - 80k	75k	0			
Intermediate (1 - 3 yrs' exp)	53 - 70k	62k	0			
Graduate	50 - 58k	54k	1			
Boutique						
Equity Partner	200k+					
Director	140 - 160k	150k	0			
Senior Manager/Associate Director (9+ yrs' exp)	120 - 150k	135k	0			
Senior/Manager (7 - 10 yrs' exp)	90 - 125k	108k	5			
Supervisor/Assistant Manager/Client Manager (5 - 7 yrs' exp)	80 - 95k	88k	3			
Senior - CA or CPA (3 - 6 yrs' exp)	70 - 95k	83k	0			
Senior - pre CA or CPA	65 - 75k	70k	0			
Intermediate (1 - 3 yrs' exp)	50 - 70k	60k	2			
Graduate	45 - 55k	50k	0			

Increase









SOUTH AUSTRALIA

COMMERCE & INDUSTRY

ROLE	PERMANENT			CONTRACT		
	SALARY PER ANN	UM AUD (\$)		RATE PER HOUR AUD (\$)		
	2020	MEDIAN	YOY % CHANGE	2020	MEDIAN	YOY % CHANGE
Executive						
Chief Financial Officer	160 - 400k	280k	0	90 - 160	125	0
Financial Controller	140 - 200k	170k	0	65 - 120	93	12
Tax Manager	110 - 140k	125k	0	55 - 80	68	4
Group Accountant	100 - 120k	110k	2	45 - 65	55	5
Qualified						
Audit Manager	115 - 135k	125k	-4	60 - 90	75	3
Financial/Business Analyst	90 - 125k	108k	5	45 - 90	68	8
Finance Manager	90 - 150k	120k	0	55 - 100	78	11
Financial Accountant	80 - 115k	97k	-2	45 - 70	58	3
Management Accountant	80 - 120k	100k	3	50 - 80	65	8
Assistant Accountant	60 - 70k	65k	2	35 - 55	45	6





VICTORIA

COMMERCE & INDUSTRY

ROLE	PERMANENT	PERMANENT			CONTRACT		
	SALARY PER AN	INUM AUD (\$)		RATE PER HOL	IR AUD (\$)		
	2020	MEDIAN	YOY % CHANGE	2020	MEDIAN	YOY % CHANGE	
Executive & Management							
Chief Financial Officer (ASX & Large Corporate)	300k+			165+			
Chief Financial Officer (SME)	200 - 300k	250k	0	110 - 165	138	0	
Financial Controller	160 - 200k	180k	-5	90 - 110	100	-5	
Finance Manager	130 - 170k	150k	-3	70 - 93	82	-4	
FP&A Manager	140 - 180k	160k	3	77 - 100	89	4	
Commercial Manager	160 - 200k	180k	0	90 - 110	100	0	
Tax Manager	150 - 220k	185k	0	82 - 120	101	0	
Internal Audit Manager	130 - 200k	165k	0	70 - 110	90	0	
Qualified							
Finance Business Partner	120 - 150k	135k	-4	65 - 82	74	-3	
Finance/Commercial Analyst	100 - 130k	115k	-4	55 - 70	63	-5	
Management Accountant	90 - 120k	105k	0	50 - 65	58	0	
Financial Accountant	90 - 120k	105k	0	50 - 65	58	0	
Tax Accountant	100 - 140k	120k	0	55 - 77	66	0	
Internal Auditor	100 - 130k	115k	10	55 - 70	63	9	
Systems Accountant	100 - 150k	125k	0	55 - 82	69	0	
Cost Accountant	90 - 120k	105k	0	50 - 65	58	0	
Newly-qualified Accountant	90 - 105k	98k	5	50 - 57	54	5	
Part-qualified & Transactional							
Credit Manager	100 - 120k	110k	0	55 - 65	60	0	
Payroll Manager	100 - 130k	115k	0	55 - 70	63	0	
Payroll Officer	65 - 80k	73k	4	35 - 44	40	5	
Assistant Accountant	70 - 80k	75k	7	38 - 44	41	9	
Credit Controller	65 - 75k	70k	0	35 - 40	38	0	
Accounts Payable/Receivable	60 - 70k	65k	4	33 - 38	36	4	
Graduate Accountant	55 - 65k	60k	0	30 - 35	33	0	









VICTORIA

PUBLIC PRACTICE

ROLE	PERMANENT SALARY PER ANNUM AUD (\$)				
	2020	MEDIAN	YOY % CHANGE		
Top-Tier					
Partner	240k+				
Director	160 - 260k	210k	2		
Senior Manager/Associate Director (8+ yrs' exp)	125 - 160k	143k	2		
Manager/Client Manager (5 - 8 yrs' exp)	100 - 140k	120k	0		
Assistant Manager (4 - 6 yrs' exp)	90 - 100k	95k	0		
Senior - CA or CPA (3 - 5 yrs' exp)	75 - 90k	83k	4		
Intermediate (1 - 3 yrs' exp)	60 - 75k	68k	0		
Graduate	55 - 65k	60k	0		
Mid-Tier					
Partner	180 - 250k	215k	0		
Director	145 - 180k	163k	0		
Senior Manager/Associate Director (8+ yrs' exp)	125 - 150k	138k	2		
Manager (5 - 8 yrs' exp)	100 - 125k	113k	3		
Supervisor/Assistant Manager (4 - 6 yrs' exp)	85 - 100k	93k	0		
Senior - CA or CPA (3 - 5 yrs' exp)	73 - 90k	82k	0		
Senior - pre CA or CPA	70 - 80k	75k	7		
Intermediate (1 - 3 yrs' exp)	53 - 70k	62k	0		
Graduate	50 - 58k	54k	0		
Boutique					
Partner	200k+				
Director	140 - 160k	150k	3		
Senior Manager/Associate Director (9+ yrs' exp)	120 - 150k	135k	8		
Manager (6 - 10 yrs' exp)	90 - 125k	108k	8		
Supervisor (5 - 7 yrs' exp)	80 - 95k	88k	0		
Senior - CA or CPA (3 - 6 yrs' exp)	70 - 85k	78k	0		
Senior - pre CA or CPA	65 - 72k	69k	0		
Intermediate (1 - 3 yrs' exp)	52 - 70k	61k	0		
Graduate	50 - 55k	53k	0		

Figures are salaries inclusive of superannuation, but exclusive of benefits/bonuses unless specified otherwise.



Decrease



WESTERN AUSTRALIA

ROLE	PERMANENT			CONTRACT		
	SALARY PER ANN	UM AUD (\$)		RATE PER HOUR AUD (\$)		
	2020	MEDIAN	YOY % CHANGE	2020	MEDIAN	YOY % CHANGE
Executive						
Chief Financial Officer	180 - 300k	240k	0	90 - 150	120	0
Group Financial Controller	160 - 200k	180k	0	80 - 120	100	0
Financial Controller	150 - 180k	165k	3	65 - 80	73	0
Tax Manager	150 - 230k	190k	0	75 - 120	98	0
Qualified						
Senior Business Partner	150 - 200k	175k	0	75 - 100	88	0
Business Partner	125 - 150k	138k	2	65 - 80	73	7
Group Accountant	120 - 150k	135k	0	75 - 85	80	0
Senior Management Accountant	120 - 145k	133k	6	60 - 70	65	8
Management Accountant	85 - 110k	98k	3	50 - 60	55	10
Senior Financial Accountant	120 - 150k	135k	8	60 - 70	65	8
Financial Accountant	85 - 110k	98k	3	50 - 60	55	10
Senior Business/Financial Analyst	125 - 150k	138k	2	60 - 75	68	8
Business/Financial Analyst	90 - 130k	110k	0	55 - 65	60	9
Systems Accountant	120 - 160k	140k	8	60 - 75	68	13
Tax Accountant	100 - 130k	115k	10	60 - 75	68	17
Part-qualified & Transactional						
Payroll Manager	100 - 130k	115k	10	45 - 60	53	5
Payroll Clerk	60 - 75k	68k	13	32 - 45	39	13
Accounts Payable / Credit Manager	70 - 85k	78k	0	35 - 45	40	0
Accounts Payable Clerk	55 - 65k	60k	0	28 - 34	31	5
Accounts Receivable Officer	55 - 65k	60k	0	28 - 34	31	5
Bookkeeper	60 - 75k	68k	0	32 - 38	35	6
Assistant Accountant	55 - 70k	63k	9	30 - 38	34	0
Accounts Assistant	55 - 65k	60k	9	26 - 30	28	0

Figures are salaries inclusive of superannuation, but exclusive of benefits/bonuses unless specified otherwise.







WESTERN AUSTRALIA

ROLE	PERMANENT SALARY PER ANNUM AUD (\$)				
	2020	MEDIAN	YOY % CHANGE		
Public Practice & Insolvency					
Senior Manager	130 - 160k	145k	0		
Manager	100 - 130k	115k	0		
Assistant Manager	95 - 110k	103k	3		
Senior/Supervisor	80 - 95k	88k	3		
Intermediate	65 - 75k	70k	0		
Corporate Finance In-house					
Senior Manager (10 - 15 yrs' exp)	180 - 250k	215k	5		
Manager (8 - 11 yrs' exp)	155 - 200k	178k	4		
Analyst (4 - 8 yrs' exp)	120 - 150k	135k	8		
Analyst (2 - 4 yrs' exp)	85 - 100k	93k	0		

Figures are salaries inclusive of superannuation, but exclusive of benefits/bonuses unless specified otherwise.





KEY FINDINGS

TOP DRIVERS OF JOB GROWTH



Royal Commission



Customer experience



Regulatory change

55%

Of banking & financial services professionals are fairly confident about job opportunities

TOP JOBS IN DEMAND



Compliance Manager



Risk Manager



Relationship Manager

ANNUAL SALARY INCREMENT EXPECTATIONS



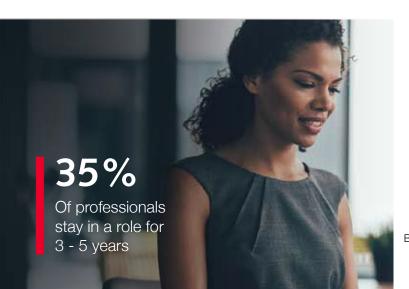
1 - 3% increase



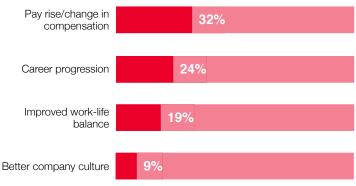
3 - 6% increase



No increase



TOP MOTIVATORS TO MOVE JOBS



NEW SOUTH WALES

ACCOUNTING & FINANCE

ROLE	PERMANENT			CONTRACT		
	SALARY PER ANN	UM AUD (\$)		RATE PER HOUR A	NUD (\$)	
	2020	MEDIAN	YOY % CHANGE	2020	MEDIAN	YOY % CHANGE
Executive						
Chief Financial Officer	220 - 330k+	275k	2	120 - 150	135	0
Financial Controller	170 - 220k	195k	0	90 - 115	103	0
Finance Manager	135 - 170k	153k	-2	65 - 85	75	0
Qualified/Part-qualified						
Fund Accounting Manager	110 - 150k	130k	0	60 - 75	68	0
Senior Fund Accountant	85 - 110k	98k	0	50 - 60	55	0
Fund Accountant	65 - 85k	75k	0	40 - 50	45	0
Senior Financial Accountant	110 - 140k	125k	5	55 - 70	63	0
Financial Accountant	90 - 120k	105k	5	45 - 50	48	0
First Mover (Audit)	90 - 110k	100k	0	50 - 55	53	0
Tax Manager	130 - 200k	165k	0	65 - 90	78	0
Tax Accountant	90 - 130k	110k	5	45 - 70	58	5
Product Control Manager	150 - 200k	175k	6	70 - 95	83	3
Product Controller	100 - 150k	125k	4	50 - 75	63	0
Head of FP&A	180 - 240k	210k	5	90 - 120	105	2
FP&A Manager/Business Partner	140 - 210k	175k	3	70 - 95	83	0
Management Accountant	100 - 130k	115k	5	50 - 75	63	0
Assistant Accountant	65 - 80k	73k	0	32 - 45	39	0
Accounts Payable	60 - 85k	73k	0	28 - 45	37	0
Projects						
Senior Finance Business Analyst	130 - 200k	165k	0	90 - 115	103	0

Figures are salaries inclusive of superannuation, but exclusive of benefits/bonuses unless specified otherwise.



Decrease



NEW SOUTH WALES

FINANCIAL PLANNING & WEALTH MANAGEMENT

ROLE	PERMANENT SALARY PER ANNUM AUD (\$)				
	2020	MEDIAN	YOY % CHANGE		
Head of Advice	200k+				
Regional Manager	160 - 180k	170k	6		
Financial Planning Manager	140 - 200k	170k	0		
Practice Development Manager	140 - 170k	155k	0		
Certified Financial Planner (5+ yrs' exp)	140 - 170k	155k	0		
Financial Planner (1 - 5 yrs' exp)	90 - 130k	110k	7		
Associate Advisor	70 - 95k	83k	6		
Paraplanner	65 - 110k	88k	17		
Advisor Support	60 - 75k	68k	0		
Client Services	55 - 65k	60k	0		
Private Banking (2 - 5 yrs' exp)	150 - 220k	185k	0		
Advice Remediation (1 - 3 yrs' exp)	95 - 130k	113k	9		







NEW SOUTH WALES

FUNDS MANAGEMENT & OPERATIONS

ROLE	PERMANENT SALARY PER ANNUM AUD (\$)				
	2020	MEDIAN	YOY % CHANGE		
Funds					
Business Development Manager	135 - 170k	153k	0		
Business Development Associate	75 - 95k	85k	0		
Product Manager	140 - 170k	155k	0		
Product Analyst	100 - 120k	110k	0		
Portfolio Manager	180 - 250k	215k	0		
Investment Analyst	130 - 160k	145k	0		
Performance Analyst	100 - 140k	120k	0		
Operations					
Operations Manager	120 - 160k	140k	0		
Trade Support	95 - 120k	108k	8		
Client Onboarding Associate	90 - 110k	100k	0		
Corporate Actions Analyst	80 - 100k	90k	0		
Fund Accountant / Unit Pricing Analyst	70 - 100k	85k	0		
Fund/Operations Analyst	70 - 100k	85k	6		
Client Services Officer	60 - 80k	70k	0		





NEW SOUTH WALES

RETAIL, COMMERCIAL & CORPORATE BANKING

ROLE	PERMANENT SALARY PER ANNUM AUD				
	2020	MEDIAN	YOY % CHANGE		
Business & Commercial Banking		·	·		
Regional Manager	200 - 230k	215k	5		
Relationship Director	180 - 200k	190k	0		
Senior Relationship Manager	140 - 180k	160k	0		
Relationship Manager	100 - 130k	115k	0		
Assistant Relationship Manager	80 - 100k	90k	0		
Business Development Manager	130 - 180k	155k	0		
Head of Credit	240 - 260k	250k	0		
Senior Manager - Credit	140 - 160k	150k	0		
Corporate & Institutional Banking					
Head of Division	300 - 350k	325k	16		
Director - Corporate & Fl	220 - 280k	250k	0		
Associate Director - Corporate & FI	160 - 180k	170k	0		
Senior Associate	100 - 130k	115k	0		
Project Finance					
Managing Director	450 - 600k	525k	24		
Director	250 - 320k	285k	4		
Associate Director	170 - 190k	180k	0		
Senior Associate	120 - 160k	140k	4		
Retail Banking					
Head of Lending/Credit	220 - 250k	235k	12		
Team Leader	100 - 120k	110k	0		
Mobile Lender	100 - 170k	135k	15		
Home Loan Specialist	70 - 90k	80k	7		
Credit Analyst	80 - 100k	90k	0		
Advisory/Property Funds					
Investment Director / Associate Director	180 - 200k	190k	3		
Senior Associate	120 - 140k	130k	0		

Figures are salaries inclusive of superannuation, but exclusive of benefits/bonuses unless specified otherwise.







NEW SOUTH WALES

RISK MANAGEMENT, COMPLIANCE & AUDIT

ROLE	PERMANENT	SALARY PER A	NNUM AUD (\$)							
	0 - 4 YRS' EXP	0 - 4 YRS' EXP			- 8 YRS' EXP			8+ YRS' EXP		
	2020	MEDIAN	YOY % CHANGE	2020	MEDIAN	YOY % CHANGE	2020	MEDIAN	YOY % CHANGE	
Risk Management										
Operational Risk Manager	80 - 130k	105k	5	120 - 180k	150k	6	180k+			
Credit Risk Management	80 - 130k	105k	10	115 - 180k	148k	5	180k+			
Market Risk	80 - 140k	110k	5	120 - 200k	160k	0	200k+			
Quantitative Risk	90 - 140k	115k	0	120 - 220k	170k	0	220k+			
Anti-Money Laundering	80 - 140k	110k	0	120 - 200k	160k	0	200k+			
Compliance										
Investment Banking	100 - 140k	120k	0	140 - 220k	180k	3	200k+			
Retail Banking	90 - 140k	115k	0	140 - 200k	170k	3	200k+			
Funds Management	90 - 140k	115k	0	140 - 190k	165k	3	190k+			
Internal Audit										
Investment Banking	100 - 110k	105k	14	130 - 180k	155k	11	165k+			
Retail Banking	80 - 110k	95k	6	120 - 170k	145k	4	165k+			
Funds Management	90 - 110k	100k	11	120 - 165k	143k	2	165k+			
Credit Analysis										
Retail Banking	80 - 100k	90k	10	100 - 135k	118k	9	135k+			
Corporate Banking	90 - 110k	100k	5	120 - 160k	140k	4	160k+			
Financial Institutions	90 - 110k	100k	5	120 - 170k	145k	4	180k+			





QUEENSLAND

ROLE	PERMANENT			CONTRACT			
	SALARY PER ANN	UM AUD (\$)		RATE PER HOUR	RATE PER HOUR AUD (\$)		
	2020	MEDIAN	YOY % CHANGE	2020	MEDIAN	YOY % CHANGE	
Accounting & Finance							
Chief Financial Officer	210 - 300k	255k	0	105 - 150	128	0	
Financial Controller	150 - 220k	185k	0	75 - 110	93	0	
Financial Accountant	90 - 120k	105k	0	45 - 50	48	0	
FP&A Manager/Business Partner	130 - 190k	160k	0	65 - 95	80	0	
Management Accountant	100 - 120k	110k	0	50 - 60	55	0	
Fund Accounting Manager	110 - 150k	130k	0	60 - 75	68	0	
Senior Fund Accountant	85 - 110k	98k	0	50 - 60	55	0	
Fund Accountant	65 - 85k	75k	0	40 - 50	45	0	
Fund Administrator	65 - 75k	70k	0	40 - 50	45	0	
Risk Management, Compliance & Audit							
Head of Compliance (4 - 8+ yrs' exp)	180 - 220k	200k	0				
Compliance Manager (4 - 8 yrs' exp)	120 - 170k	145k	0				
Operational Risk Manager (4 - 8 yrs' exp)	180 - 220k	200k	0				
Quantitative Market Risk (1 - 4+ yrs' exp)	110 - 180k	145k	0				
Credit Risk Management (0 - 8+ yrs' exp)	65 - 180k+	123k	0				
Internal Audit (0 - 8+ yrs' exp)	70 - 135k+	103k	0				
Retail, Commercial & Corporate Banking							
Relationship Director	180 - 220k	200k	0				
Senior Relationship Manager	140 - 180k	160k	0				
Relationship Manager	100 - 140k	120k	0				
Assistant Relationship Manager	65 - 85k	75k	0				
Senior Manager - Credit	130 - 170k	150k	0				
Credit Analyst	80 - 120k	100k	0				
Wealth Management							
Private Banking (2 - 5 + yrs' exp)	125 - 180k	153k	0				
Associate	80 - 120k	100k	0				
Adviser Assistant	65 - 85k	75k	0				
Advice Remediation	110 - 140k	125k	0				









SOUTH AUSTRALIA

ROLE	PERMANENT			CONTRACT			
	SALARY PER ANNUM AUD (\$)			RATE PER HOUR AUD (\$)			
	2020	MEDIAN	YOY % CHANGE	2020	MEDIAN	YOY % CHANGE	
Professional Business Banking							
Senior Relationship Manager	140 - 160k	150k	0				
Business Banking Manager	110 - 120k	115k	0				
Assistant Relationship Manager	70 - 90k	80k	19				
Lending Manager	75 - 90k	83k	0				
Wealth Management							
Financial Planner	100 - 120k	110k	5				
Paraplanner	70 - 90k	80k	19				
Client Services	65 - 80k	73k	13	25 - 40	33	0	
Contact Centre							
Customer Service/Collections	55 - 65k	60k	4	28 - 32	30	0	

Figures are salaries inclusive of superannuation, but exclusive of benefits/bonuses unless specified otherwise.





VICTORIA

ACCOUNTING & FINANCE

ROLE	PERMANENT			CONTRACT		
	SALARY PER ANNUM AUD (\$)			RATE PER HOUR AUD (\$)		
	2020	MEDIAN	YOY % CHANGE	2020	MEDIAN	YOY % CHANGE
Executive & Management						
Senior Finance Business Partner	160 - 240k	200k	-2	88 - 130	109	-4
Finance Business Partner	130 - 160k	145k	-6	70 - 87	79	-9
Financial Controller / Head of Division	180 - 250k	215k	-8	100 - 137	119	-5
Finance Manager / Divisional Manager	140 - 180k	160k	-3	77 - 100	89	-3
Internal Audit Manager	140 - 180k	160k	0	77 - 100	89	0
Treasury Manager	150 - 180k	165k	-1	82 - 100	91	-2
Product Controller	140 - 180k	160k	0	77 - 100	89	0
Accounting						
Senior Analyst	110 - 130k	120k	9	60 - 70	65	8
Internal Auditor	95 - 120k	108k	2	52 - 65	59	2
Tax Accountant	100 - 130k	115k	2	55 - 70	63	2
Senior Fund Accountant	120 - 140k	130k	8	65 - 77	71	9
Fund Accountant	80 - 110k	95k	3	45 - 60	53	0
SMSF Accountant	80 - 120k	100k	0	45 - 65	55	0
Assistant Accountant	70 - 85k	78k	7	38 - 47	43	6







VICTORIA

ROLE	PERMANENT	PERMANENT			CONTRACT			
	SALARY PER AN	SALARY PER ANNUM AUD (\$)			RATE PER HOUR AUD (\$)			
	2020	MEDIAN	YOY % CHANGE	2020	MEDIAN	YOY % CHANGE		
Banking								
Corporate Banking Relationship Manager	150 - 230k	190k	0	80 - 120	100	0		
Commercial Banking Relationship Manager	110 - 180k	145k	0	60 - 100	80	0		
Small Business Banking Manager	90 - 125k	108k	0	45 - 65	55	0		
Credit Analyst	75 - 110k	93k	0	36 - 60	48	0		
Assistant Relationship Manager	80 - 100k	90k	0	40 - 45	43	0		
Mortgage Lender	95 - 125k	110k	0	43 - 63	53	0		
Branch Manager	95 - 120k	108k	0	50 - 80	65	0		
Credit Assessment	75 - 95k	85k	6	36 - 45	41	0		
Risk & Compliance								
Compliance Manager	145 - 220k	183k	9	65 - 100	83	6		
Compliance Analyst	95 - 135k	115k	7	50 - 70	60	9		
Operational Risk Manager	125 - 185k	155k	0	65 - 95	80	0		
Operational Risk Analyst	95 - 125k	110k	5	50 - 65	58	10		
Investment Operations								
Corporate Actions	60 - 85k	73k	4	30 - 40	35	9		
Treasury Settlements	60 - 85k	73k	12	30 - 40	35	9		
Equity Settlements	60 - 85k	73k	12	30 - 40	35	9		
Derivative Operations	65 - 95k	80k	0	30 - 42	36	0		
Portfolio Administration	55 - 80k	68k	0	27 - 37	32	0		
Performance Analyst	80 - 140k	110k	0	40 - 70	55	0		
Wealth Management & Superannuation								
Financial Planner	100 - 140k	120k	9	50 - 70	60	9		
Paraplanner	80 - 110k	95k	12	35 - 48	42	5		
Client Service Manager	65 - 90k	78k	0	35 - 47	41	0		
Relationship Manager	100 - 130k	115k	7	50 - 72	61	3		
Member Services	60 - 80k	70k	0	30 - 40	35	0		
Fund Administrator	60 - 80k	70k	0	30 - 40	35	0		

Figures are salaries inclusive of superannuation, but exclusive of benefits/bonuses unless specified otherwise.



Decrease

